

721 Cortaro Dr. Sun City Center, FL 33573 www.acslabcannabis.com **DEA No.** RA0571996 FL License # CMTL-0003 CLIA No. 10D1094068

Mellow Mango Sample Matrix: CBD/HEMP Edibles (Infused)



Certificate of Analysis

Compliance Test

Tested

SOP13.002 (LCUV)

Client Information: **HAPPY FRUIT**

6500 S. QUEBEC ST. **UNIT 280**

CENTENNIAL, CO 80111

Order # HAP230807-010001 Order Date: 2023-08-07 Sample # AAET194

Batch # N02588 Batch Date: 2023-03-01 Extracted From: Hemp

Sampling Date: 2023-08-14 Lab Batch Date: 2023-08-14

Potency **Tested**

Completion Date: 2023-08-18

Test Reg State: Florida

Production Facility: Outpost

Production Date: 2023-03-01

Initial Gross Weight: 77.615 g Net Weight: 70.415 g

Number of Units: 1 Net Weight per Unit: 7041.500 mg



Potency 25 (LCUV)

Dilution

Specimen Weight: 1518.400 mg

Pieces For Panel: 10

Analyte	(1:n)	(%)	(%)	(mg/g)	(%)
Delta-9 THC	100.000	1.30E-5	0.0015	1.7790	0.1779
Delta-8 THC	10.000	2.60E-5	0.0015	0.1530	0.0153
CBNA	10.000	9.50E-5	0.0015	0.0300	0.0030
Delta-8 THCV	10.000	4.00E-5	0.0015	0.0290	0.0029
CBC	10.000	1.80E-5	0.0015	<l0q< td=""><td><loq< td=""></loq<></td></l0q<>	<loq< td=""></loq<>
CBCA	10.000	1.07E-4	0.0015	<l0q< td=""><td><loq< td=""></loq<></td></l0q<>	<loq< td=""></loq<>
CBD	10.000	5.40E-5	0.0015	<l0q< td=""><td><loq< td=""></loq<></td></l0q<>	<loq< td=""></loq<>
CBDA	10.000	1.00E-5	0.0015	<l0q< td=""><td><loq< td=""></loq<></td></l0q<>	<loq< td=""></loq<>
CBDV	10.000	6.50E-5	0.0015	<l0q< td=""><td><loq< td=""></loq<></td></l0q<>	<loq< td=""></loq<>
CBDVA	10.000	1.40E-5	0.0015	<l0q< td=""><td><loq< td=""></loq<></td></l0q<>	<loq< td=""></loq<>
CBG	10.000	2.48E-4	0.0015	<l0q< td=""><td><loq< td=""></loq<></td></l0q<>	<loq< td=""></loq<>
CBGA	10.000	8.00E-5	0.0015	<l0q< td=""><td><loq< td=""></loq<></td></l0q<>	<loq< td=""></loq<>
CBL	10.000	3.50E-5	0.0015	<l0q< td=""><td><loq< td=""></loq<></td></l0q<>	<loq< td=""></loq<>
CBN	10.000	1.40E-5	0.0015	<l0q< td=""><td><loq< td=""></loq<></td></l0q<>	<loq< td=""></loq<>
CBT	10.000	2.00E-4	0.0015	<l0q< td=""><td><loq< td=""></loq<></td></l0q<>	<loq< td=""></loq<>
Delta-8 THC-O Acetate	10.000	2.70E-5	0.003	<l0q< td=""><td><l0q< td=""></l0q<></td></l0q<>	<l0q< td=""></l0q<>
Delta-9 THC-O Acetate	10.000	7.70E-5	0.003	<l0q< td=""><td><loq< td=""></loq<></td></l0q<>	<loq< td=""></loq<>
Delta8-THCP *	10.000	3.75E-4	0.0015	<l0q< td=""><td><l0q< td=""></l0q<></td></l0q<>	<l0q< td=""></l0q<>
Delta9-THCP *	10.000	1.17E-5	0.0012	<l0q< td=""><td><loq< td=""></loq<></td></l0q<>	<loq< td=""></loq<>
Exo-THC	10.000	2.30E-4	0.0015	<l0q< td=""><td><l0q< td=""></l0q<></td></l0q<>	<l0q< td=""></l0q<>
THCA-A	10.000	3.20E-5	0.0015	<l0q< td=""><td><loq< td=""></loq<></td></l0q<>	<loq< td=""></loq<>
THCB *	10.000	1.80E-4	0.00195	<l0q< td=""><td><l0q< td=""></l0q<></td></l0q<>	<l0q< td=""></l0q<>
THCH*	10.000	3.50E-4	0.00195	<l0q< td=""><td><loq< td=""></loq<></td></l0q<>	<loq< td=""></loq<>
THCV	10.000	7.00E-6	0.0015	<l0q< td=""><td><l0q< td=""></l0q<></td></l0q<>	<l0q< td=""></l0q<>
THCVA	10.000	4.70E-5	0.0015	<l0q< td=""><td><loq< td=""></loq<></td></l0q<>	<loq< td=""></loq<>
Total Active CBD	10.000			<l0q< td=""><td><l0q< td=""></l0q<></td></l0q<>	<l0q< td=""></l0q<>
Total Active THC	10.000			1.779	0.178

LOD

LOQ

Result

Potency Summary

Total Active THC Total Active CBD 12.530mg 0.178% None Detected

> **Total CBG** None Detected 0.003%

Total CBN 0.210mg

Other Cannabinoids **Total Cannabinoids** 1.27mg 0.018% 0.199%

14.010mg

Lab Director/Principal Scientist Aixia Sun

D.H.Sc., M.Sc., B.Sc., MT (AAB)







Definitions and Abbreviations used in this report: Total Active CBD = CBD + (CBD-A * 0.877), *Total CBDV = CBDV + (CBDVA * 0.87), Total Active THC = THCA-A * 0.877 + Delta 9 THC, Total THCV = THCV + (THCVA * 0.87), CBG Total = (CBGA * 0.877) + CBG, CBN Total = (CBNA * 0.877) + CBN, Total CBC = CBC + (CBCA * 0.877), Total THC-O-Acetate = Delta 8 THC-O-Acetate + Delta 9 THC-O-Acetate + Total THC-O-Acetate + Total THC-O-Acetate + Delta 9 THC-O-Acetate + Total THC-O-Acetate + Delta 9 THC-O-Acetate + Delta 9 THC-O-Acetate + Total ThcO-Acetate + Total ThcO-Acetate + Total ThcO-Acetate + Total ThcO-Ace

QA By: 1057 on 2023-08-18 13:12:53 V1

Analytical Report - Certificate of Analysis



Manifest: 2305190003

Sample ID: 1A-GHEMP-2305190003-0001 **Sample Name:** Mellow Mango - N02588

Sample Type: Infused (edible)
Client ID: CID-50200
Client: Happy Fruit LLC

Address: 6500 S Quebec St, Unit 280, Centennial, CO 80111

Test Performed: Hemp Lab

Report No: R-2305190003-V1

 Receive Date:
 2023-05-19

 Test Date:
 2023-05-19

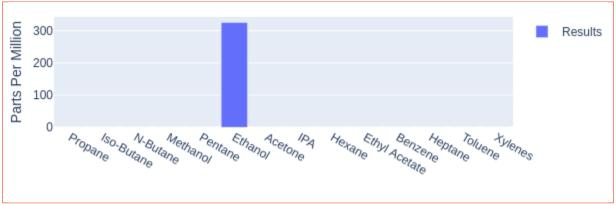
 Report Date:
 2023-05-24

Sample Condition: Good Method Reference: GH-OP-08

Scope: The content of fifteen residual solvents was determined by an in-house developed method for Headspace-Gas Chromatography with Flame Ionization Detection.

Solvents	LOD (ppm)	LOQ (ppm)	Parts Per Million (ppm)
Propane	135	372	ND
Iso-Butane	82	490	ND
N-Butane	107	490	ND
Methanol	38	120	ND
Pentane	73	100	ND
Ethanol	50	200	325.61
Acetone	82	200	ND
IPA	40	200	ND
Hexane	25	50	ND
Ethyl Acetate	57	200	ND
Benzene	0.65	1	ND
Heptane	137	200	ND
Toluene	75	100	ND
Xvlenes	112	200	ND

 $ND-not\ detected;\ T-trace;\ LOD-limit\ of\ detection;\ LOQ-limit\ of\ quantitation;\ ULOQ-upper\ limit\ of\ quantitation;\ ULOQ-upper\ limit\ of\ quantitation;\ upper\ limit\ up$



Lab Comments:

Jon Person Director of Communication Date



This report has been prepared by Gobi Hemp Laboratory exclusively for our Client and their Authorized Representatives. All analytical work is conducted in accordance with a mutually agreed upon scope of work and the terms and conditions as expressed in the Gobi Hemp Laboratory Service Agreement. This report is not to be reproduced in whole or in part without prior written approval. The results shown on this report relate only to the samples submitted to the laboratory. Estimated Uncertainty available upon request.



Analytical Report - Certificate of Analysis



Manifest: 2305190003

Sample ID: 1A-GHEMP-2305190003-0001 **Sample Name:** Mellow Mango - N02588

Sample Type: Infused (edible)
Client ID: CID-50200
Client: Happy Fruit LLC

Address: 6500 S Quebec St, Unit 280, Centennial, CO 80111

Test Performed: Hemp Lab

Intended Use: Oral Consumption or Audited

Product

Report No: MT-2305190003-V1

 Receive Date:
 2023-05-19

 Test Date:
 2023-05-20

 Report Date:
 2023-05-26

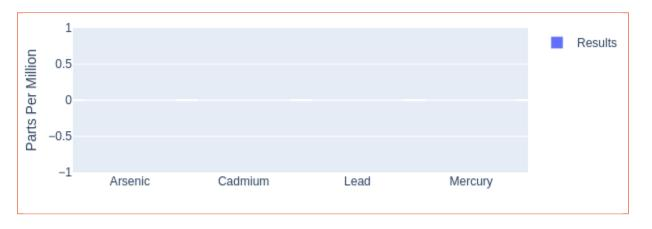
 Sample Condition:
 Good

Method Reference: GH-OP-17

Scope: Arsenic, Cadmium, Lead and Mercury were determined by an Inductively Coupled Plasma Mass Spectrometer (ICP-MS) using an in-house developed method.

Elemental Impurities	LOD (ppm)	LOQ (ppm)	Parts Per Million (ppm)
Arsenic	0.007	0.025	ND
Cadmium	0.003	0.01	ND
Lead	0.003	0.01	ND
Mercury	0.0009	0.003	ND

 $ND-not\ detected;\ T-trace;\ ULOQ-upper\ limit\ of\ quantitation;\ LOD-limit\ of\ detection;\ LOQ-limit\ of\ quantitation$



Lab Comments:

Jan Jan

2023-05-26

Date

Kristen Kenworthy, Laboratory Operations Manager



This report has been prepared by Gobi Hemp Laboratory exclusively for our Client and their Authorized Representatives. All analytical work is conducted in accordance with a mutually agreed upon scope of work and the terms and conditions as expressed in the Gobi Hemp Laboratory Service Agreement. This report is not to be reproduced in whole or in part without prior written approval. The results shown on this report relate only to the samples submitted to the laboratory. Estimated Uncertainty available upon request. Sample(s) tested at Gobi Analytical.



Microbial Contaminant Report - Certificate of Analysis



Manifest: 2305190003

1A-GHEMP-2305190003-0001 Sample ID: Sample Name: Mellow Mango - N02588

Sample Type: Infused (edible) Client ID: CID-50200 Client: Happy Fruit LLC

Address: 6500 S Quebec St, Unit 280, Centennial, CO 80111 **Test Performed:** Hemp Lab

M-2305190003-V1 Report No:

Receive Date: 2023-05-19 Test Date: 2023-05-23 2023-05-26

Sample Condition: Good

Report Date:

Method Reference: MBH-OP-05

Scope: Contaminant testing for the identified pathogens Salmonella spp. and Shiga Toxin Virulence Genes, O26,O45, O103, O111, O121, O145 and O157:H7 serogroups of Escherichia coli (STEC) was performed through Polymerase Chain Reaction (PCR) presumptive experimentation, and confirmed through cultural methodology where applicable. Results for Salmonella spp. and STEC are represented as a negative or positive determination, a negative result indicating no detection of the respective contaminant.

Total Yeast and Mold Count (TYMC)/Total Aerobic Count(TAC)/Total Coliform Count (TCC) were determined through 3M™ Petrifilm™ plating technology. The TYMC/ TAC/TCC is represented as a count in colony forming units per gram (cfu/g).

Microbial Contaminants	Results
Salmonella spp.	NT
STEC	NT
Total Yeast and Mold	<100 CFU/g

STEC - shiga toxin-producing *Escherichia coli*; TYMC - total yeast and mold count; TAC - Total Aerobic Count; TCC - Total Coliform Count; NT - Not Tested;

Lab Comments:

Jon Person Director of Communication

2023-05-26



This report has been prepared by Gobi Hemp Laboratory exclusively for our Client and their Authorized Representatives. All analytical work is conducted in accordance with a mutually agreed upon scope of work and the terms and conditions as expressed in the Gobi Hemp Laboratory Service Agreement. This report is not to be reproduced in whole or in part without prior written approval. The results shown on this report relate only to the samples submitted to the laboratory. Estimated Uncertainty available upon



Gobi Hemp - Certificate of Analysis



Manifest: 2305190003

1A-GHEMP-2305190003-0001 PE-2305190003-V1 Sample ID: Report No:

Sample Name: Mellow Mango - N02588

Sample Type: Infused (edible) Client ID: CID-50200 Happy Fruit LLC Client:

Address: 6500 S Quebec St, Unit 280, Centennial, CO 80111 Test Performed: Hemp Lab

Receive Date: 2023-05-19 Test Date: 2023-05-25 Report Date: 2023-05-30 Sample Condition: Good Method Reference: GH-OP-11

Scope: The content of 60 pesticides were quantified using liquid chromatography coupled to multiple mass spectrometry (LC-MS2) equipped with electrospray ionization (ESI) in positive mode after sample extraction using methodology based on AOAC 2007 and EN 15662 standard procedures. Identification was based on the retention time of each compound and the product mass generated using single reaction monitoring (SRM), and quantitation was determined using external standard calibration.

Analyte	Reporting Level μg/g	μg/g	Analyte	Reporting Level μg/g	μg/g
Avermectin B1a	0.1	ND	Hexythiazox	0.1	ND
Acephate	0.1	ND	Imazilil	0.1	ND
Acetamiprid	0.1	ND	Imidacloprid	0.1	ND
Aldicarb	0.1	ND	Kresoxim Methyl	0.1	ND
Azoxystrobin	0.1	ND	Malathion	0.1	ND
Bifenazate	0.1	ND	Metalaxyl	0.1	ND
Bifenthrin	0.1	ND	Methiocarb	0.1	ND
Boscalid	0.1	ND	Methomyl	0.1	ND
Captan	0.1	ND	Mevinphos*	0.1	ND
Carbaryl	0.1	ND	MGK-264	0.1	NT
Carbofuran	0.1	ND	Myclobutanil	0.1	ND
Chlorantraniliprole	0.1	ND	Oxamyl	0.1	ND
Chlordane	0.1	ND	Paclobutrazol	0.1	ND
Chlorpyrifos	0.1	ND	Pentachloronitrobenzene	0.1	ND
Clofentazine	0.1	ND	Permethrin*	0.1	ND
Coumaphos	0.1	ND	Imidan(Phosmet)	0.1	ND
Baythroid (Cyfluthrin)*	0.1	NT	Piperonyl Butoxide	0.1	ND
Cypermethrin*	0.1	NT	Propiconazole	0.1	ND
Dichlorvos	0.1	ND	Propuxor	0.1	ND
Diazinon	0.1	ND	Pyrethrin*	0.1	ND
Dimethoate	0.1	ND	Pyridaben	0.1	ND
Dimethomorph*	0.1	ND	Spinetoram	0.1	ND
Prophos	0.1	ND	Spinosad*	0.1	ND
Etofenprox	0.1	ND	Spiromefesin	0.1	ND
Etoxazole	0.1	ND	Spirotetramat	0.1	ND
Fenhexamid	0.1	ND	Spiroxamine	0.1	ND
Fenoxycarb	0.1	ND	Tebuconazole	0.1	ND
Fenpyroximate	0.1	ND	Thiacloprid	0.1	ND
Fipronil	0.1	ND	Thiamethoxam	0.1	ND
Flonicamid	0.1	ND	Trifloxystrobin	0.1	ND
Fludioxonil	0.1	ND			

NT - not tested; ND - not detected above Reporting Level; T - trace; * Total of Isomers

NT - not tested; ND - not detected above Reporting Level; T - trace; * Total of Isomers

Lab Comments:

2023-05-30

Date

Kristen Kenworthy, Laboratory Operations Manager



Analytical Report - Certificate of Analysis



Manifest: 2305190003

Sample ID:

1A-GHEMP-2305190003-0001

Sample Name: Mellow Mango - N02588

Sample Type: Infused (edible)
Client ID: CID-50200
Client: Happy Fruit LLC

Address: 6500 S Quebec St, Unit 280, Centennial, CO 80111

Test Performed: He

Report No:

Report Date:

Hemp Lab R-2305190003-V1

2023-05-30

Receive Date: 2023-05-19

Test Date: 2023-05-25

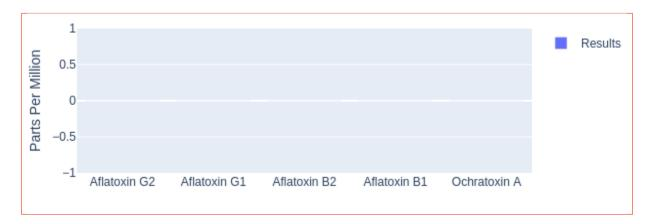
Sample Condition: Good

Method Reference: GH-OP-16

Scope: Ochratoxin and Total Aflatoxin were quantified using liquid chromatography coupled to multiple mass spectrometry (LC-MS/MS) equipped with electrospray ionization (ESI) in positive mode after sample extraction. Identification was based on the retention time of each compound and the product mass generated using single reaction monitoring (SRM). Quantitation was determined using external calibration.

Mycotoxins	LOD (ppm)	LOQ (ppm)	Reporting Limits (ppm)	Parts Per Million (ppm)
Aflatoxin G2	0.0019	0.0050	0.0050	ND
Aflatoxin G1	0.0011	0.0050	0.0050	ND
Aflatoxin B2	0.0017	0.0050	0.0050	ND
Aflatoxin B1	0.0015	0.0050	0.0050	ND
Ochratoxin A	0.0033	0.0050	0.0050	ND

ND - not detected; T - trace; ULOQ - upper limit of quantitation; LOD - limit of detection; LOQ - limit of quantitation



Lab Comments:

Kristen Kenworthy, Laboratory Operations Manager

2023-05-30

Date



This report has been prepared by Gobi Hemp Laboratory exclusively for our Client and their Authorized Representatives. All analytical work is conducted in accordance with a mutually agreed upon scope of work and the terms and conditions as expressed in the Gobi Hemp Laboratory Service Agreement. This report is not to be reproduced in whole or in part without prior written approval. The results shown on this report relate only to the samples submitted to the laboratory. Estimated Uncertainty available upon request.

